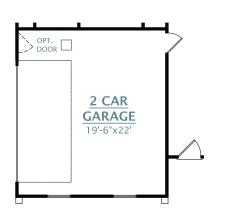
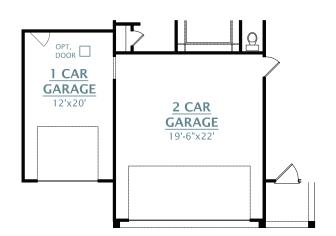
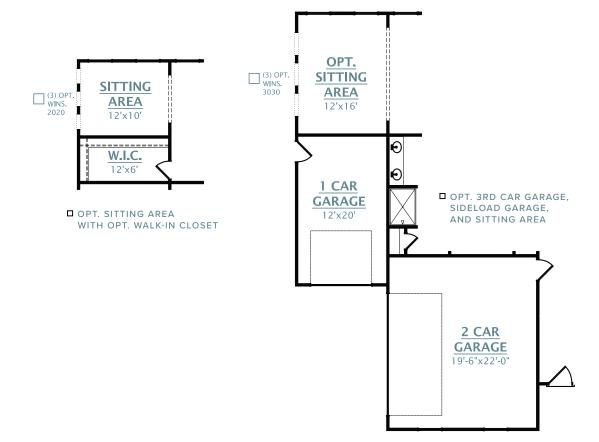
## GARAGE OPTIONS





□ OPT. SIDELOAD GARAGE

OPT. 3RD CAR GARAGE



**R E V**. 2.23.23

Dimensions and square footage are approximate. Elevations shown are artist's concepts. Optional features reflected in floor plan. Floor plans may vary per elevation. Crescent Homes reserves the right to make changes without notice or prior obligation.





CRESCENTHOMES.NET

CHS 843.466.5000 | GVL 864.406.5000 | NVL 615.392.5000

CRESCENT HOMES

## PALMETTO SERIES

## CASSIDY



2,649 SQUARE FEET | 4-5 BEDROOMS | 2.5-3.5 BATHROOMS | 2-3 CAR GARAGE







CRESCENT HOMES FIRST FLOOR



