# **CANYON TRAIL**

# **Standard Features**



# APPLIANCES

Appliance package includes range, dishwasher, and micro-hood. Included package: electric in black or white

#### **Electric Appliance Package**



# MASTER BATH ENCLOSURES

\*\*Per plan: tub/shower combo: Fiberglass insert



\*\*Per plan: Garden tub. 36" x 36" fiberglass insert; full wall; separate tub



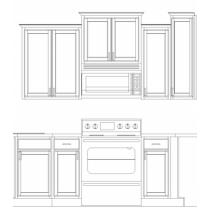
# SECONDARY BATH ENCLOSURES

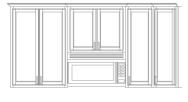
Tub/Shower combo with fiberglass surround



# CABINETS

Upper Cabinet Style: Staggered Uppers or 42" Uppers







Oak Cabinets



Island Support Corbel	Base Cabinet Set-Up: Drawer and cabinet box w/half shelf		

## COUNTERTOPS

Included backsplash: 4" tall backsplash that matches countertop. Tile backsplashes are available as an upgrade option

2cm Granite: Included in the kitchen



#### CANYON TRAIL - Single Family | Standard Options

### **COUNTERTOPS**

#### Laminate: Included in bathrooms





Included laminate edge: waterfall

# **KITCHEN SINKS**

Undermount stainless steel sinks: included with all granite/quartz countertops:



5050 / 6040

# **BATHROOM SINKS**

Drop-in round white: included with all laminate countertops

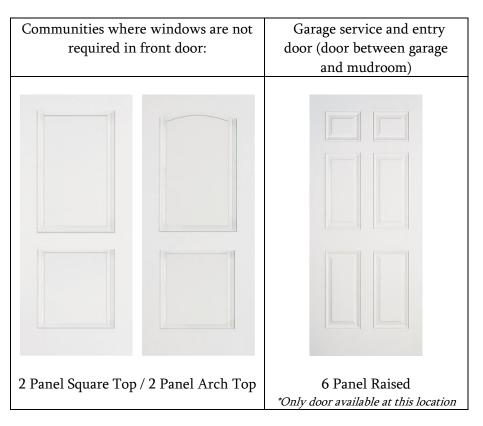


# ELECTRICAL

\*\*Exact plates may differ from images below\*\*



Toggle Light Switches / Duplex Outlets



# EXTERIOR DOORS

# **INTERIOR DOORS**



2 Panel Square Top / 2 Panel Arch Top

# EXTERIOR COLORS

# Main color and stone color cannot be the same as next door neighbors or neighbors across the street. Buyer may choose up to (3) colors: Main, Accent, and Trim

Front//back/sides material: James Hardie. Main & Accent color options:

#### Siding and Battens Color Offering



\*Fieldstone Homes reserves the right to remove or replace standard options at any time without notice.

BROWN

TAUPE


BARK

GRAY

WHITE

STONE

#### Shingles:

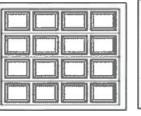


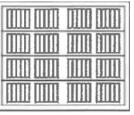


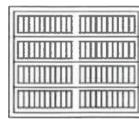
#### Included Exterior Coach Lights:

# GARAGE DOORS

#### Included garage doors styles:







#### GARAGE DOOR COLORS



# FINISH TRIM

Baseboards & trim included style: Craftsman or Traditional




Large base and case



Craftsman / Traditional

Included Window Style is Drywall Wrapped: Wood Painted Window Sills are an Upgrade



# FLOORING

Laminate included in entry, kitchen, nook, mudroom, pantry, powder baths



# FLOORING

Floorte included in wet areas (full bathrooms & laundry)



CANYON TRAIL - Single Family | Standard Options

# FLOORING

Carpet w/6 LB pad included



# HARDWARE

Included interior knobs. Bathroom and master bedroom doors will have a lock



Brushed nickel / Oil rubbed bronze

Exterior doors include a keyed knob with round deadbolt. \*SGD will have a specific locking mechanism\*



Brushed nickel / Oil rubbed bronze

Bathroom hardware: towel rings, towel bars, & toilet paper holders:



Included in chrome

# LIGHTING

3 Bulb flush mount ceiling lights



Brushed nickel / Oil rubbed bronze

#### 3 Bulb bathroom vanity lights. (1) fixture over each sink




Chrome / Brushed nickel / Oil rubbed bronze

# PAINT

Two-tone paint included. Walls and ceiling are painted one color with an eggshell finish:




Doors & Trim are painted with a semi-gloss finish:



# PLUMBING

Kitchen Faucet: Moen / Integra / Chrome



Bathroom plumbing fixtures:



Sink faucets / Shower head & tub/shower combo / separate tub filler

# MECHANICAL

Number of included furnaces vary per plan. Furnaces are sized to match finished square footage. Included furnace is an 80% efficiency furnace with a 13-SEER AC unit. Upgrades are available in HomeFitting.

## MIRRORS

All bathrooms come with mirrors sized to match the vanity. Mirrors are mounted to the wall with clips. Mirror frames are available as an upgrade in HomeFitting.

# WINDOWS

Double paned low-E windows included.

# **INSULATION**

Attic: R-44 Blown-in insulation included

Exterior walls: R-19 Roll & Batt insulation on all exterior walls (except garage)

Insulated garage doors and exterior garage walls can be added as an option in HomeFitting.

- FULL "COLOR PLUS" HARDIE EXTERIOR
- LEVEL 0 CABINETS
- KITCHEN ISLAND
- STAGGERED OR 42" UPPER KITCHEN CABINETS W/ CROWN MOLDING
- 60" SINGLE SINK VANITY @MASTER
- LEVEL 0 2CM GRANITE @KITCHEN
- LAMINATE COUNTERTOPS @BATHROOMS
- UNDERMOUNT KITCHEN SINK
- LEVEL 1 ELECTRIC (B/W) APPLIANCE PACKAGE
- 36X36" FIBERGLASS INSERT SHOWER W/ 5' GARDEN TUB @MASTER PER PLAN
- TUB/SHOWER COMBO WITH FIBERGLASS SURROUND @SECONDARY BATHROOM
- CHROME BATH PLUMBING/HARDWARE PACKAGE
- CARPET LEVEL 1
- 6# CARPET PAD
- LAMINATE LEVEL 1 @ENTRY, KITCHEN, NOOK & MUDROOM, POWDER BATHS (\*PER PLAN\*)
- FLOORTE-4 MARVELLA COLORS @ FULL BATHS/LAUNDRY
- 2 TONE PAINT
- LARGE BASE AND CASE
- KITCHEN CAN PACKAGE
- 80% EFFICIENT FURNACE W/ 13 SEER AC UNIT
- 40 GALLON GAS HOT WATER HEATER
- DRYWALL WRAPPED WINDOW SILLS
- ALL LOW VOLTAGE/TV-DATA TO BE SELECTED WITH THE AUDIO VIDEO COMPANY